

SLAB BOTTOM - 299CM. BEAM BOTTOM - 267CM.

PROPOSED DESIGN FOR M/S: UIIC @ KADAVANTHRA

ARCHITECTURAL ENGINEERS INTERIOR DESIGNERS 67 GIRINAGAR, KOCHI - 20

DRAWING TITLE: INTERIOR LAYOUT

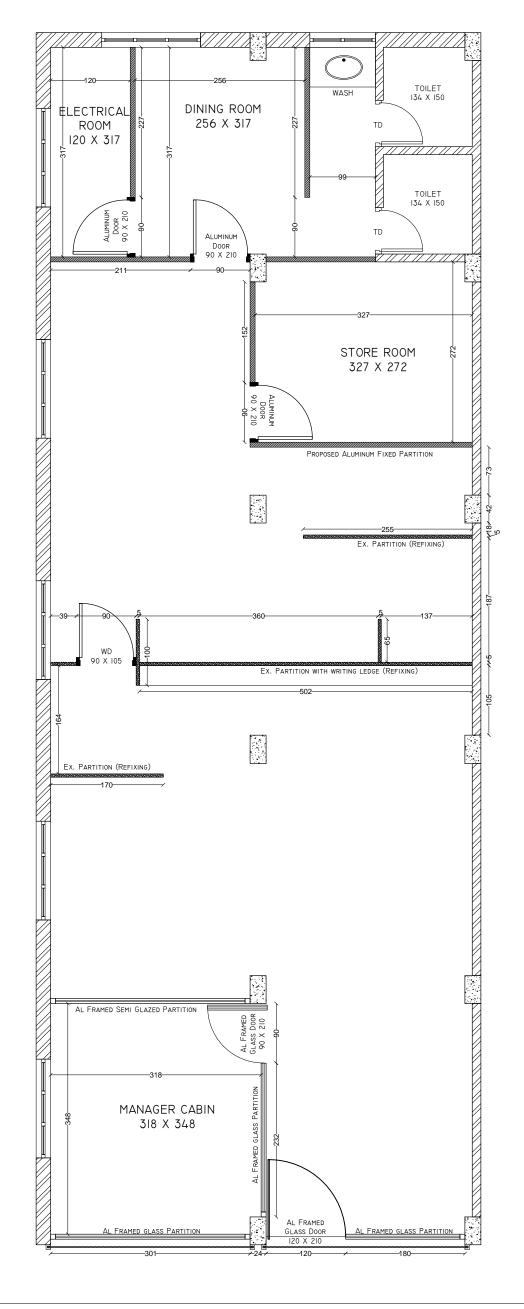
TEL: +91-484-2317701, E-mail ;manoj.illusions@yahoo.in

ILLUSIONS

SHEET NO DRAWING NO DRAWN SCALE CKD NO REVISION DATE 07 - 01 - 2020 AKHIL RAVI 09 - 01 - 2020 AKHIL 01 MKM 01 1:100 AKHIL 15 - 01 - 2020 02 16 - 01 - 2020 AKHIL 03



> ALL DIMENSIONS TO BE CHECKED AT SITE.
> NO DIMENSION TO BE SCALED OFF FROM DRAWINGS ONLY WRITTEN DIMENSION TO BE SCALED OFF FROM DRAWINGS ONLY WRITTEN DIMENSION TO BE FOLLOWED.
> IN THE EVENT OF ANY DISCREPANCIES OF DIFFERANCE STRUCTURAL DRAWINGS OTHER ENGINEERING DRAWING OR SITE CONDITION OR OTHER WISE IMMEDIATE REFERENCE IS TOBE MADE TO THE CONSUILTANT FOR CLARIFICATION PRIOR TO EXECUTION OF WORK AT SITE.



SLAB BOTTOM - 299CM. ВЕАМ ВОТТОМ - 267СМ.

NOTE: EX. PARTITIONS USING FOR NEW BRANCH

PROPOSED DESIGN FOR M/S: UIIC @ KADAVANTHRA

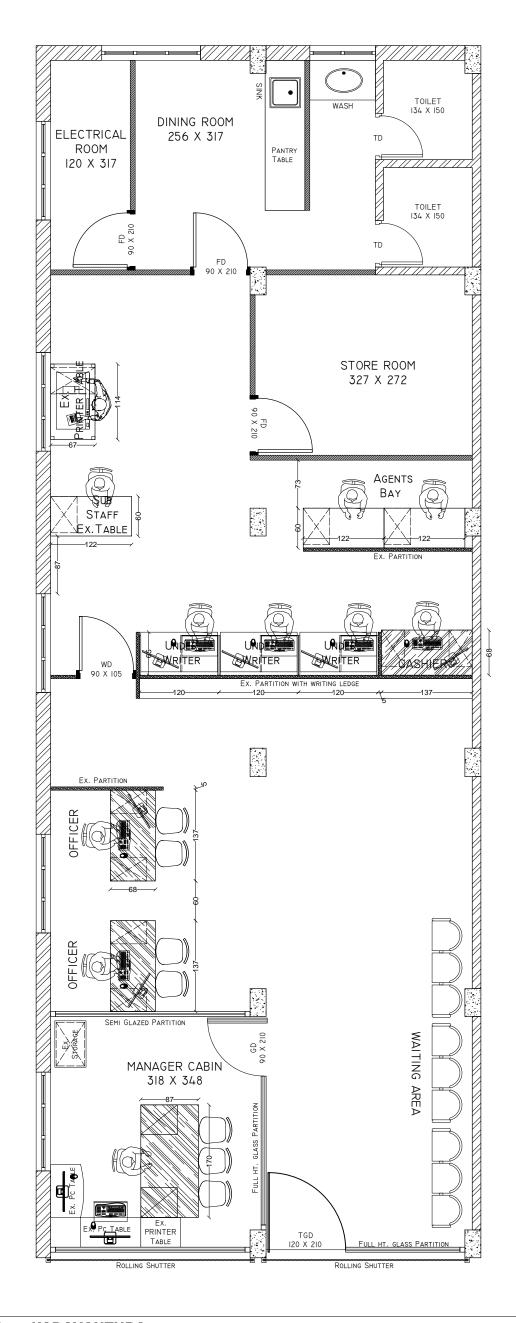
DRAWING TITLE: PARTITION LAYOUT

ILLUSIONS ARCHITECTURAL ENGINEERS INTERIOR DESIGNERS

67 GIRINAGAR, KOCHI - 20 TEL: +91-484-2317701, E-mail ;manoj.illusions@yahoo.in

> ALL DIMENSIONS TO BE CHECKED AT SITE.
> NO DIMENSION TO BE SCALED OFF FROM DRAWINGS ONLY WRITTEN DIMENSION TO BE SCALED OFF FROM DRAWINGS ONLY WRITTEN DIMENSION TO BE FOLLOWED.
> IN THE EVENT OF ANY DISCREPANCIES OF DIFFERANCE STRUCTURAL DRAWINGS OTHER ENGINEERING DRAWING OR SITE CONDITION OR OTHER WISE IMMEDIATE REFERENCE IS TOBE MADE TO THE CONSUILTANT FOR CLARIFICATION PRIOR TO EXECUTION OF WORK AT SITE.

SHEET NO	DRAWING NO	DATE	DRAWN	SCALE	CKD	NO	REVISION DATE	NORTH
01	02	23 - 01 - 2020	AKHIL RAVI	1:100	MKM			W
								C N
								5 7 1
								Ė



SLAB BOTTOM - 299CM. ВЕАМ ВОТТОМ - 267СМ.

DRAWING TITLE: DIMENSIONS LAYOUT

PROPOSED DESIGN FOR M/S: UIIC @ KADAVANTHRA

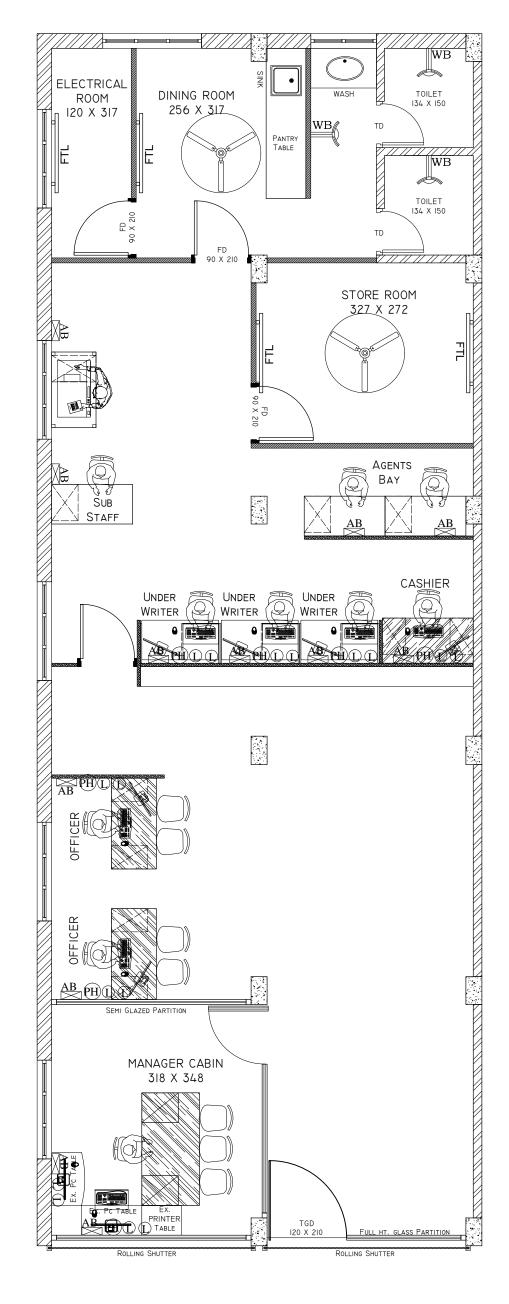
ARCHITECTURAL ENGINEERS INTERIOR DESIGNERS

ILLUSIONS

67 GIRINAGAR, KOCHI - 20 TEL: +91-484-2317701, E-mail ;manoj.illusions@yahoo.in

> ALL DIMENSIONS TO BE CHECKED AT SITE.
> NO DIMENSION TO BE SCALED OFF FROM DRAWINGS ONLY WRITTEN DIMENSION TO BE SCALED OFF FROM DRAWINGS ONLY WRITTEN DIMENSION TO BE FOLLOWED.
> IN THE EVENT OF ANY DISCREPANCIES OF DIFFERANCE STRUCTURAL DRAWINGS OTHER ENGINEERING DRAWING OR SITE CONDITION OR OTHER WISE IMMEDIATE REFERENCE IS TOBE MADE TO THE CONSUILTANT FOR CLARIFICATION PRIOR TO EXECUTION OF WORK AT SITE.

SHEET NO	DRAWING NO	DATE	DRAWN	SCALE	CKD	NO	REVISION DATE	NORTH
01	03	23 - 01 - 2020	AKHIL RAVI	1:100	MKM			W
								C N
								3 1
								i i



SLAB BOTTOM - 299CM. BEAM BOTTOM - 267CM.

DRAWING TITLE: ELECTRICAL LAYOUT

PROPOSED DESIGN FOR M/S: UIIC @ KADAVANTHRA

ARCHITECTURAL ENGINEERS INTERIOR DESIGNERS

ILLUSIONS

67 GIRINAGAR, KOCHI - 20 TEL: +91-484-2317701, E-mail ;manoj.illusions@yahoo.in

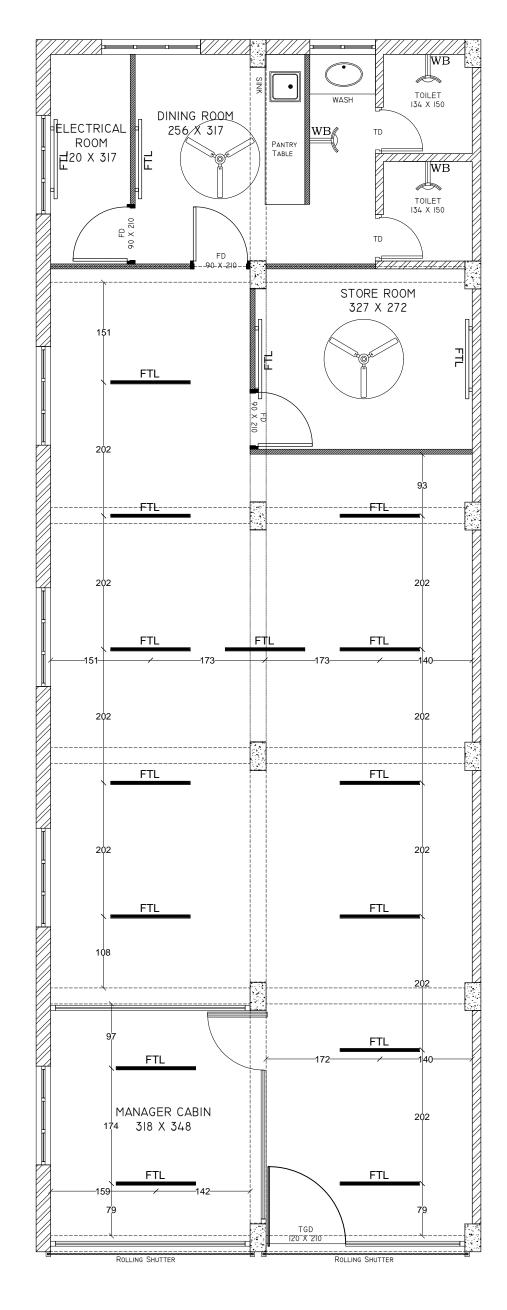
SHEET NO DRAWING NO DATE DRAWN SCALE CKD NO REVISION DATE NORTH

OHEET NO	DIVAVIING	DAIL	DIVAVVIN	JUALL	CIND	INO	IL VIOION DATE	NOICHT	NEE DIMENSION
01	04	23 - 01 - 2020	AKHIL RAVI	1:100	MKM			W	> NO DIMENSION TO BE FOLLOW
								C M	> IN THE EVENT C
								S 10	OTHER ENGINE
								i ė	

ALL DIMENSIONS TO BE CHECKED AT SITE.

 NO DIMENSION TO BE SCALED OFF FROM DRAWINGS ONLY WRITTEN DIMENSION TO BE FOLLOWED.

 IN THE EVENT OF ANY DISCREPANCIES OF DIFFERANCE STRUCTURAL DRAWINGS OTHER ENGINEERING DRAWING OR SITE CONDITION OR OTHER WISE IMMEDIATE REFERENCE IS TOBE MADE TO THE CONSULTANT FOR CLARIFICATION PRIOR TO EXECUTION OF WORK AT SITE.



SLAB BOTTOM - 299CM. ВЕАМ ВОТТОМ - 267СМ.

PROPOSED DESIGN FOR M/S: UIIC @ KADAVANTHRA

ILLUSIONS ARCHITECTURAL ENGINEERS INTERIOR DESIGNERS

DRAWING TITLE: CEILING ELECTRICAL LAYOUT

67 GIRINAGAR, KOCHI - 20 TEL: +91-484-2317701, E-mail ;manoj.illusions@yahoo.in

SHEET NO DRAWING NO REVISION DATE NORTH DATE SCALE CKD NO 23 - 01 - 2020 01 AKHIL RAVI MKM 1:100

> ALL DIMENSIONS TO BE CHECKED AT SITE.
> NO DIMENSION TO BE CHECKED AT SITE.
> NO DIMENSION TO BE SCALED OFF FROM DRAWINGS ONLY WRITTEN DIMENSION TO BE FOLLOWED.
- IN THE EVENT OF ANY DISCREPANCIES OF DIFFERANCE STRUCTURAL DRAWINGS OTHER ENGINEERING DRAWING OR SITE CONDITION OR OTHER WISE IMMEDIATE REFERENCE IS TOBE MADE TO THE CONSUILTANT FOR CLARIFICATION PRIOR TO EXECUTION OF WORK AT SITE.